
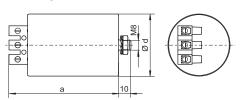
Ignitors and Accessories for Discharge Lamps

Electronic Superimposed Ignitors for HS and HI Lamps 250 to 1000 W

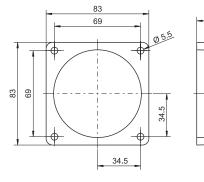
Standard version or with automatic switch-off For high pressure sodium lamps (HS) and metal halide lamps (HI) Phasing of the ignition voltage: 60–90 °el and 240–270 °el Max. permitted casing temperature: 105 °C Screw terminals: 0.75–2.5 mm² (Z 1000 S: 0.75–4 mm²) Fastening: male nipple with pre-assembled washer and nut For luminaires of protection class I and II



Al casing



Z 1000 TOP



Ref. No. Voltage AC Inherent Switch-off time Weight Туре Max. Internal Ignition Load Casing 50–60 Hz lamp current loss heating voltage capacity d (Ø) a b \mathbb{W} k٧ рF sec./Hz mm mm Aluminium casing (Al) Z 1000 S 140430 220-240 12 < 6 < 35 4–5 20-100 50 80 340 Z 1000 TOP 140607** 220-240 < 6 4–5 20-100 83 83 68 620 12 Z 1000 S D20 141584* 220-240 12 < 6 < 35 4–5 20-100 1216/50-60 50 80 340

* With IPP technology

** For flange-mounting with gasket for degree of protection IP55

9

10

5

68